Subjective and Objective MOS Evaluation of User's Perceived Quality Assessment for IPTV Service: a Study of the Experimental Investigations

R. Bruzgiene¹, L. Narbutaite¹, T. Adomkus¹, R. Cibulskis¹ ¹Department of Telecommunications, Kaunas University of Technology, Studentu St. 50–452, LT-51368 Kaunas, Lithuania rasa.bruzgiene@ktu.lt

Abstract—The digital television providing over the networks, based on the Internet Protocol, gives the exceptional opportunities to the service provider for its broadcasting. However, all Internet Protocol Television broadcasting solutions are directly related with the user's perception of the service quality. This perception depends on the visible or audible factors, which are observed during the channel change process of Internet Protocol Television. The channel change process of Internet Protocol Television is assessed by its duration. Due to this, it is important to analyze the relation between the channel change process and the user's perception of the quality of Internet Protocol Television. The experimental investigations for the subjective and objective Mean Opinion Score evaluation of the user's perceived quality assessment for Internet Protocol Television according to the channel change process are presented.

Index Terms—IPTV, mean opinion score, quality of experience, channel change process.

I. INTRODUCTION

The digital IP television (IPTV) broadcast is unique due to the fact that requests for the television (TV) channel change are sent to the IPTV HeadEnd from where the IPTV service user requested TV channel broadcast starts. Such a two-way service delivery, when user only receives his requested TV channel, not all available TV channels simultaneously, impacts on TV channel change process and its duration. ITU - T FG IPTV recommendation [1] defines the process of TV channel change from one TV channel to the other as a TV channel zapping. ITU – T G.1030 [2] recommends that digital IP television channel zapping time should not exceed the limit of 2 seconds. However, IPTV service providers record channel change process in several times longer. The longest duration of channel change process is influenced by the main components of the TV channel zapping time and their influencing factors. In this case, during TV channel change process, the user sees dark TV screen longer than he was used to see in the other type of TV service. IPTV service quality could not be

Manuscript received December 29, 2012; accepted May 8, 2013.

separated from the user's perception. In fact, the user is the main quality estimator. The user perceives quality as the integrated concept, rating not only the technological aspects. IPTV Quality of Experience (QoE) is affected by the TV channel video/audio quality and their synchronization parameters that are rated according to the Quality of Service (QoS) indexes. IPTV QoE parameters and QoS indexes both are correlated with the same lack of IPTV service – the long channel zapping time (Fig. 1). The marking $T_{zapping}$ is the IPTV channel zapping time in Fig. 1.



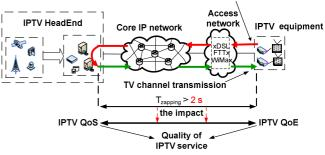


Fig. 1. The influence of the channel change process to the quality of IPTV service.

The analysis of various scientific works showed that the TV channel zapping time is the most important criteria which affect the subjective assessment of IPTV QoE [3]. This is because the user's visual and audible perception of IPTV quality is based on the evaluation of TV channel change process. It was determined that a black TV screen, seen during the channel change process, affects the user's visual perception of IPTV quality the most [4]. It means that the longer user doesn't see the start of the requested TV channel transmission, the more negative attitude is formed towards IPTV service quality and the television channel broadcast.

According to this, the main aim of this study is the experimental investigations of IPTV Quality of Experience, determining the TV cannel change process influence on the users' subjective perception of the IPTV service quality. Following the experimental investigations and its results the

recommendations and possible solutions for the objective assessment of IPTV QoE are presented in this paper.

II. IPTV QOE RELATION WITH THE TV CHANNEL CHANGE PROCESS

The main methods used for the subjective assessment of the IPTV Quality of Experience are: Mean Opinion Score (MOS) – the user's perception of the service quality is expressed in a scale from 1 (very low quality) to 5 (high quality) values [5]; Single Stimulus Continuous Quality Evaluation (SSCQE) [6]; Double Stimulus Continuous Quality Scale (DSCQS) [6]. The subjective assessment of the IPTV Quality of Experience is based on the users' visual and audible receptors. It's also frequently based not only on the main criteria for the assessment of QoE, but on the others, visible or audible factors. The objective assessment of the service Quality of Experience is based on the analytical methods, where the possible errors of the subjective assessment are eliminated.

The researchers have proposed the QoS and QoE correlation method evaluating the delivery process of IPTV service and the quality parameters of the TV channel flow transmission [7]. This method enables the IPTV service provider to objectively predict the Quality of Experience or customize the improvements of IPTV service in the individual interactions, while maintaining as much as possible optimal IPTV QoE evaluation. Such method of IPTV QoS and QoE correlation [7] is expressed in the mathematical formulas below

$$QoS_{p}(X) = h \begin{cases} I_{L} \cdot W_{l} + I_{U} \cdot W_{u} + I_{J} \cdot W_{j} + I_{D} \cdot W_{d} + \\ + I_{B} \cdot W_{b} + \dots + I_{I} \cdot W_{i} \end{cases}, (1)$$

where $QoS_p(X)$ is the Quality of IPTV service, according to the type of access network; *h* is the weighting factor of IPTV quality, dependent on the type of the access network for IPTV service; I_L is the loss of IP packets; I_U is the intensity of TV channel's flows by the requests' intervals for that TV channel; I_J is the IP packets' delay variation; I_D is the IP packets' delay; I_B is the network's bandwidth; I_I is the parameter of IPTV service's quality; $W_L, W_u, W_J, W_d, W_b, W_l$ is the limits of the parameters of IPTV service's quality, depending on the type of the access network.

The objective IPTV service's quality of experience can be assessed by the given quality of IPTV service $QoS_p(X)$ [7], presented in (2)

$$QoEv = w_{Qr} \cdot (1 - QoS_p(X))^{\frac{QoS_p(X) \cdot w_a}{w_{GaP}}}, \qquad (2)$$

where w_{Qr} is the factor, that limits the range of IPTV channel's video groups of pictures (GoP), depending on the TV's screen size or resolution; w_A is the factor, which describes the importance of IPTV service; w_{GoP} is the factor, which defines the structure of video frames, allowing to the size of GoP.

However, during the analysis of this method it was found

that the results based on this method are very different from the users' subjective assessments of IPTV QoE. It means that is important to offer a new solution that allows an objective assessment of the IPTV QoE by the understanding the relation between the digital IP television quality and Quality of Experience assessment according to the TV channel zapping time.

III. THE EXPERIMENTAL INVESTIGATIONS FOR THE SUBJECTIVE ASSESSMENT OF IPTV QUALITY OF EXPERIENCE

The experimental investigations were carried out in one of the IPTV service providers' network. The TV channel zapping times were measured by analyzing the user's behaviour for TV channel search and selection during the experimental investigations. The authors have shown that the evaluation of the user's behaviour to the channel change process is very necessary in their previous studies [8]. The two methods of TV channel search and selection were used:

- 1) TV channel is selected sequentially;
- 2) TV channel is selected random.

The measurements were carried out by changing 57 IPTV channels. The IPTV QoE was assessed by 100 independent respondents. The respondents rated the subjective IPTV QoE using MOS method and expressing the perceived quality of service in a scale from 1 (very long TV channel change process, particularly unacceptable to the user) to 5 (very fast TV channel change process, the user is satisfied with the transmission of IPTV service) values. The results of the experimental investigations are presented in Fig. 2 and Fig. 3.

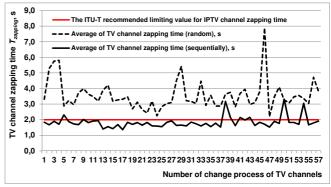


Fig. 2. IPTV channel zapping time using the different methods for TV channel search and selection [9].

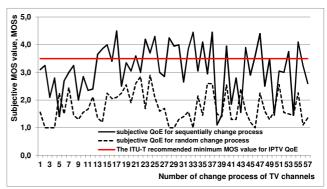


Fig. 3. Subjective IPTV QoE according to the IPTV channel zapping time.

The analysis of the experimental results showed, that the evaluation of the subjective QoE according to the user's

quality perception only partially corresponds to the average TV channel zapping time. The average IPTV channel zapping time between 38th and 39th television channels is above the ITU - T recommended limiting value for TV channel zapping time (Fig. 2) and the user of IPTV service assess it as a very long time for TV channel change process (Fig. 3). The user assesses such IPTV channel zapping time as unacceptable time in MOS scale (MOS = 2.3). The assessment of the IPTV channel zapping average times showed that if TV channels were changed randomly all 57 IPTV channels zapping times exceeded the recommended limit of 2 seconds. The each experimental investigation was carried out in 570 times. Thus, TV channel zapping time is dependent on the user's behaviour for the TV channel change process if the user is changing IPTV channels randomly. The greater number of the queries for the TV channel change performance in one search period for the TV channel, the longer queries' delivery time in the channel change process. The longer queries' delivery process affects the longer TV channel zapping time.

However, there were noted the discrepancies between the IPTV channel zapping times and the subjective assessment of the perception of IPTV quality in MOS scale in both cases. So, in order to eliminate possible errors in the subjective assessment of the perception of IPTV quality was carried out the processing of the experimental results using the methods of the statistical analysis.

IV. THE PROPOSED MATHEMATICAL EXPRESSION FOR THE OBJECTIVE ASSESSMENT OF IPTV QUALITY OF EXPERIENCE

The correlation coefficients and the regression analysis of the statistical data collected during the experiments were performed in order to evaluate the correlation between the user's perceived quality of IPTV service and TV channel zapping time. The correlation coefficient between the MOS values and TV channel zapping times was r = -0.96, when TV channel was selected sequentially, and r = -0.77, when TV channel was selected random. Thus, it can be stated, that there is a strong relation between the user's subjective assessment of IPTV QoE by MOS values and the measured IPTV channel zapping times.

The correlation between the MOS values and IPTV channel zapping times during the regression analysis was determined using the fifth and third degree polynomials (Fig. 4). These dependencies of IPTV channel zapping times and MOS values are expressed in (3) and (4). The objective IPTV QoE when TV channel was selected sequentially (3) and random (4):

$$MOS2 = \frac{-0.072 \cdot (T_{zapping})^{5} + 0.273 \cdot (T_{zapping})^{4} + 2.014 \cdot (T_{zapping})^{3} - 12.752 \cdot (T_{zapping})^{2} + 21.276 \cdot T_{zapping} - 6.756, \quad (3)$$

$$MOS1 = -0.032 \cdot (T_{zapping})^3 + 0.627 \cdot (T_{zapping})^2 - -4.020 \cdot T_{zapping} + 9.372.$$
(4)

The regression analysis allows assess only the quantitative relation between the analyzed parameters. However, it does

not reveal critical thresholds of the changes in user's reactions. The sharpness of the change of the user's reactions can be assessed as a tolerance limit in the analysis of IPTV QoE. This is the limit to which the user is willing to get some changes with IPTV service's transmission. The user reacts to it negatively when the service is provided over the tolerance's limits. So it is important to determine the tolerance's limit according to the IPTV channel zapping time, in what the user's reaction to the perceived quality of service is in a significant change and the change's suddenness of this reaction.

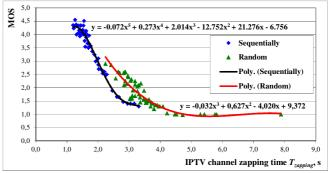


Fig. 4. The dependency of MOS values and IPTV channel zapping times and it polynomial approximation.

The determination of these parameters was carried out by the approximation of the experimental data using the function of arctangent and the optimization (function minimization) using the *Nelder Mead* method. The function minimization by finding a steepness of the function describes the sharpness of the change of the user's reactions. The results of these investigations are presented in Fig. 5.

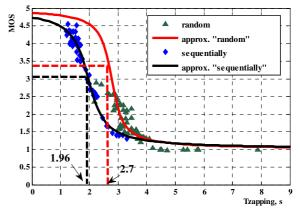


Fig. 5. The relationship between the user perceived quality of service (MOS) and TV channels zapping times using the different methods for IPTV channel search.

The analysis of the investigations' results showed that the sharpness of the change of the user's reactions to the IPTV channel zapping time and critical thresholds of this parameter are different using the different methods for the TV channel change. The limit of tolerance for the IPTV channel zapping time is 1.96 s when the user selects IPTV channel sequentially. The change's suddenness of this reaction is 2.4. The limit of tolerance for the IPTV channel zapping time is 2.7 s when the user selects IPTV channel random. The change's suddenness of this reaction is 3.42.

After the analysis of the experimental data, it was found

that the standard deviation of the TV channel zapping time was $\sigma_{_1} = 0.52$, when TV channel was selected sequentially. The standard deviation of the TV channel zapping time was $\sigma_{_2} = 0.9$, when TV channel was selected random. The basic mathematical expression of the evaluation of MOS values for the objective assessment of IPTV QoE were carried out by the evaluation of the limits of tolerance and the standard deviations of the TV channel zapping time according to the behaviour of the users for the TV channels selection

$$MOSo = \begin{cases} 5, & if & T_{zapping} \le 1.96 - \sigma_1, \\ MOS1, & if & 1.96 - \sigma_1 < T_{zapping} \le 1.96 + \sigma_1, \\ MOS2, & if & 1.96 + \sigma_1 < T_{zapping} \le 2.7 + \sigma_2, \\ 1, & if & T_{zapping} > 2.7 + \sigma_2, \end{cases}$$
(5)

where $T_{zapping}$ is IPTV channel zapping time; σ is the standard deviation of the experimental data of IPTV channel zapping time.

The mathematical expression for MOS evaluation using the experimental results was carried out depending on the range of the interval of the IPTV channel zapping time and this expression is presented below

$$MOSo = \begin{cases} 5, & if \quad T_{zapping} \leq 1.4, \\ MOS1, & if \quad 1.4 < T_{zapping} \leq 2.5, \\ MOS2, & if \quad 2.5 < T_{zapping} \leq 3.6, \\ 1, & if \quad T_{zapping} > 3.6, \end{cases}$$
(6)

where *MOS*1 is the expression presented in (4) and *MOS*2 is the expression presented in (3).

The objective assessment of the IPTV Quality of Experience by the TV channel zapping time is appropriate to carry out in order to eliminate the possible side factors of the IPTV quality' evaluation according to the user. In this case, the experiment was carried out by recording the TV channel zapping time, but not excluding the method of the TV channel search. The subjective assessment of the IPTV QoE in MOS scale was recorded also. The objective assessment of the IPTV Quality of Experience was estimated using the proposed mathematical expression for the MOS values calculation (6). The results of the difference between the subjective and the objective assessments of the IPTV QoE are presented in Fig. 6.

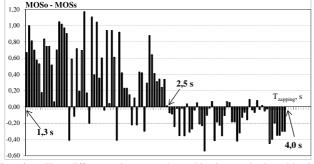


Fig. 6. The difference between the subjective and the objective assessments of the IPTV QoE in MOS scale.

The proposed method of the objective assessment of IPTV QoE can be used for the predictions of the IPTV service's QoE according to the channel change process.

V. CONCLUSIONS

The analysis of the investigations showed that the current method for IPTV channel change does not provide the given quality of service for the user. The results of the experimental investigations showed that the IPTV channel zapping time exceeds the ITU - T recommended limit of 2 seconds and the subjective assessment of IPTV QoE in MOS scale is lower than the acceptable minimum MOS value (ITU-T MOS = 3.5). The proposed mathematical expression of the objective assessment of IPTV QoE and depending on the TV channel zapping time was carried out using the results of the experimental analysis. It was stated that the average MOS value is 3.56, when TV channel was selected sequentially and the average MOS value is 1.73, when TV channel was selected random, after the analysis of the subjective and objective assessments of IPTV QoE. These results showed that it is a need to offer the new solution for the existing TV channel change process that would increase the attractiveness of IPTV service for the users.

REFERENCES

- "Consideration on Channel Zapping Time in IPTV Performance Monitoring", ITU–T FG IPTV Recommendation C 0545, IPTV Focus Group, Slovenia, 2007, p. 3.
- [2] R. Kooij, K. Ahmed, K. Brunnström, "Perceived Quality of Channel Zapping", in Proc. of 5th IASTED International Conference Communication Systems and Networks, Palma de Mallorca, Spain, 2006, pp. 155–158.
- [3] K. Ahmed, "Perceived quality of channel zapping", in Proc. of Recommendation of ITU-T IPTV Global Technical Workshop, Seoul, Korea, 2006, pp. 1–15.
- [4] "Triple-play Services Quality of Experience (QoE) Requirements", DSL Forum Technical Report TR-126, DSL Architecture & Transport Working Group, Nortel Inc., 2006, p. 129.
- [5] Z. Jelacic, et al., "End-to-End Real-Time IPTV Quality Monitoring", in Proc. of 50th International Symposium ELMAR, Zadar, 2008, pp. 73–77.
- [6] "Methodology for the subjective assessment of the quality of television pictures", ITU-R Recommendation BT 500-13, Radiocommunication Study Group 6, Geneva, 2012, p. 46.
- [7] H. J. Kim, S. G. Choi, "A Study on a QoS/QoE Correlation Model for QoE Evaluation on IPTV Service", in *Proc. of 12th International Conference on Advanced Communication Technology (ICACT)*, South Korea, 2010, pp. 1377–1382.
- [8] T. Adomkus, R. Brūzgienė, L. Narbutaitė, Influence of users behaviour to IPTV service, *Elektronika ir Elektrotechnika* (*Electronics and Electrical Engineering*), nr. 8, pp. 105-108, 2012.
- [9] R. Brūzgienė, L. Narbutaitė, T. Adomkus, "Comparative analysis of influence of TV channel transmission process to QoE for DVB-T/H and IPTV services", in *Proc. of 7th International Conference on Communications, Electromagnetics and Medical Applications* (*CEMA 12*), Athens, Greece, 2012, pp. 46–49.